Francestown Community Power

Public Hearing #1

Francestown Town Offices | November 29, 2023, 5:30pm Brian Callnan, Chief Executive Officer





What is Community Power?

New Hampshire cities, towns, and counties can become **default electricity provider** for their residents + businesses and provide related services.



Pooled Purchasing Power for **Energy Supply**

Economies of Scale

Utility Company

Delivers Power

Grid Reliability

Communities Benefit from Value Added Services & Programs

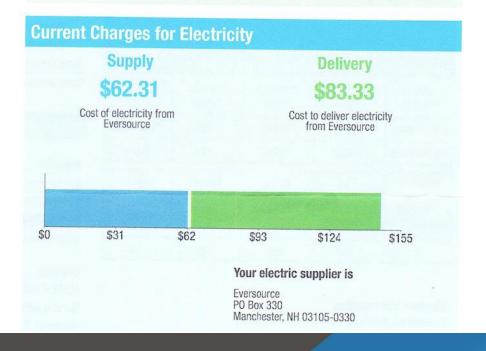
Lower Rates & Product Choices

RSA 53-E, Relative to Aggregation of Electric Customers by Municipalities & Counties

Customers may switch back to utility default supply or take service from a Competitive Supplier Community Power programs must be paid for out of revenues received from participating customers

Electric Bill: Supply & Delivery

Payment will be sent to bank for processing on 09/24/21	\$145.64
Amount Due On 08/29/21	\$26.47
Last Payment Received On 08/25/21	-\$26.47
Balance Forward	\$0.00
Total Current Charges	\$145.64



Total Charges for Electricity

Your electric supplier is

PETERBOROUGH COMMUNITY POWER PO BOX 840 CONCORD NH 03302-0840 INFO@COMMUNITYPOWERNH.GOV 866-603-7697

706.00kWh X \$0.109 \$76.95

Delivery

(RATE R RESIDENTIAL SVC)

Total Current Charges

Total Cost of Electricity		\$160.28
Subtotal Delivery Services		\$83.33
System Benefits Chrg	706.00kWh X \$0.00743	\$5.25
Strnded Cst Recovery Chrg	706.00kWh X \$0.00896	\$6.33
Transmission Chrg	706.00kWh X \$0.03046	\$21.50
Regulatory Reconciliation Adj	706.00kWh X \$-0.00016	-\$0.11
kWh Distribution Chrg	706.00kWh X \$0.05177	\$36.55
Customer Chrg		\$13.81
Service Reference:		

\$160.28

Context: Coalition History & Achievements

- ✓ 2019-2020: Helped to author Community Power Act (RSA 53-E) using assessment of national best practice
- ✓ 2021: Partner w/ legislative leadership to enact critical policy updates
- ✓ 10/1/2021: Incorporate CPCNH as Public Power Agency w/14 Members
- ✓ 2022: Secure \$900,000 start-up funding; build wholesale supplier + retailer.
- ★ 2022: Helped to develop the PUC 2200 Admin. Rules
- ★ Apr 24, 2023: Launch Service for ~75,000 customers in 10 Municipalities
- ✓ 2023: ~\$20M in customer bill savings + community reserves in 1st year
 - Lower Rates | Local Control | Consumer Choice | Clean Energy

Power Agency Design Process (2019-2022)

3+ years of adapting national best-practices to design a Joint Powers Agency for NH Communities

Public Power Industry Experience

- ~ 70+ joint power agencies formed over the past ~60 years
- Provide power & services for many of the more than 2,000 municipal electric utilities across USA



Coalition Design Goals

- Robust & democratic governance & oversight structure
- Economies of scale for services + procurement
- Risk management of a portfolio of power supply contracts
- Advanced retail customer services (new services & choices)
- Proven model for new project development & local programs
- Team of professional staff & advisors manage power agency
 - Joint public advocacy to improve state energy policy



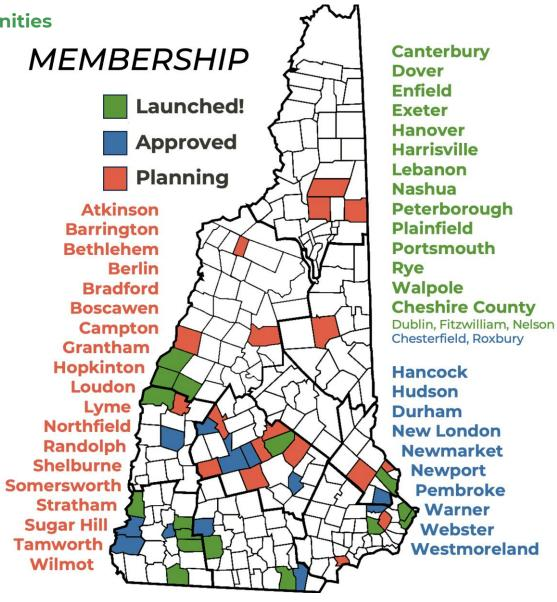
Community Power Coalition of NH

Public Power Energy Supplier, Created for Communities by Communities

✓ 1 County & 44 Municipal Members

- Franconia, Gilford, Hampton Falls, Kensington and Lancaster expected tomorrow
- ✓ Representing >25% of NH population
- Rapid growth:
 - Dozens of cities/towns in process of joining
- ✓ 14 Members launched 2023
 - ~90,000 customers
 - ~\$45 million 2023 revenues (controlled by communities)
- ✓ Remaining & new Members to launch 2024+
 - Second largest Energy Supplier in New Hampshire in 2024

All NH cities & towns are invited to join



Board of Directors

Community Governance

Technical Expertise | Transparent & Accountable Accelerate Energy Transition | Public Advocacy



Staff & Service Providers

Expert Operations

Board Committees

- Audit
- Executive
- Finance
- ★ Governance

Staff:

Dir. Of Administration Dir. Of Member Services Dir. Of Regulatory & Legislative Affairs

- Member Outreach & Engagement
- Regulatory & Legislative Affairs
- Risk Management

CEO

Hiring!: Dir. Of Energy Strategy & Projects, Senior Analyst, Communications Coordinator



Retail Customer
Services & Data
Mgmt.







Banking **ecocfo**

RiverCityBank

Local elected officials, former utility executives, energy finance & development professionals, municipal managers, teachers, & much more.

Approval & Implementation Processes

Form Committee

Research & Planning

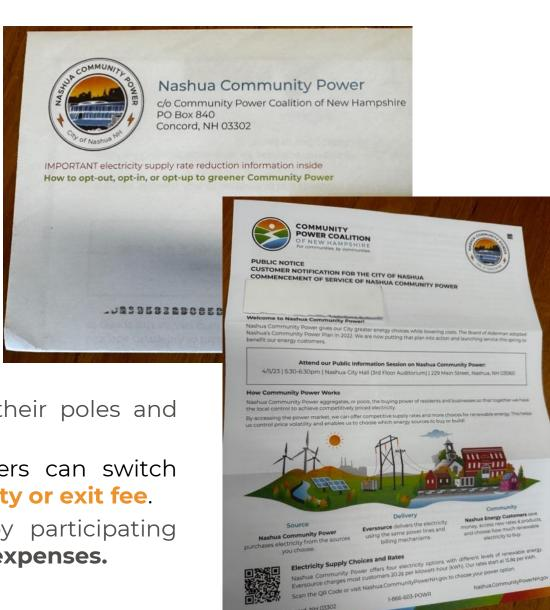
Town Meeting

Launch!

- □ 1. Form Committee & Join Coalition "Joint Powers Agency"
 - □ Select Board / City Council establishes Community Power Committee
 - Select Board / City Council votes to join CPCNH
- 2. Community Power Committee | Research & Planning
 - Committee drafts "Electric Aggregation Plan" (EAP)
 - 2 Public hearings to collect community input
- 3. Town Meeting / City Council Adopts EAP
 - Adoption of EAP authorizes (but does not require) the Select Board / City Council to contract for services to launch & operate Community Power.
- □ 4. Launch!

Customer Notification and Enrollment Process

- At least 30 days before program launch all electric customers will be mailed notifications including the initial fixed rate for Community Power service compared with the local utility
- Customers on [UTILITY] default energy service able to decline participation or "opt-out" by calling 1-866-603-POWR, contacting info@CommunityPowerNH.gov; or visiting www.CommunityPowerNH.gov
- If a customer is already getting their power from a competitive supplier, nothing will change unless they choose to "opt-in" to Community Power.
- [UTILITY] will continue to deliver electricity using their poles and wires, provide billing services, and ensure reliability.
- Rates posted at least 30 days in advance; customers can switch supplier at next meter read upon request with no penalty or exit fee.
- Community Power is self-funded by rates paid by participating customers. No taxes will be used to cover program expenses.



Rates, Savings, & Customer Choice

- √ ~90,000 customers in 1st year (2023)
- ✓ 416 opt-outs (<1% as of 9/11/23)
 </p>
- √ 975 opt-ups (>1% as of 9/11/23)
- Customer Contact Center:

1-866-603-POWR (7697)

info@CommunityPowerNH.gov

www.CommunityPowerNH.gov

Residential & Small Commercial Electricity Supply Rates

Effective August 2023 — January 2024

12.582 ¢ per kWh

10.9 ¢ per kWh

Community Power Rate

Eversource Supply Rate



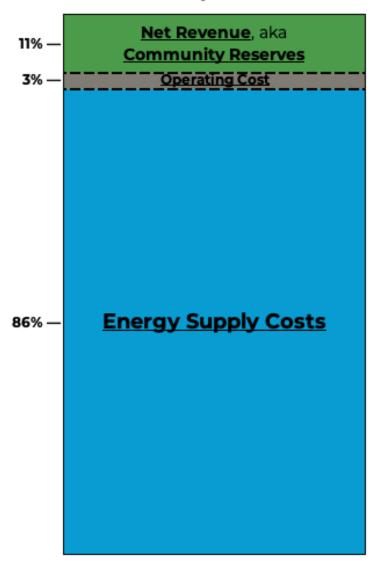
Rates effective February 2024 through July 2024 will be announced by January 2024.

What's in a Rate?

Renewable Content	Power Options	Rate (¢/kWh)	Estimated Cost*	6-Month Savings		
100%	Clean 100	15.2 ¢	± \$91 / month	Clean Premium		
50%	Clean 50	12.3 ¢	± \$74 / month	± \$6		
33%	Granite Plus	11.3 ¢	± \$68 / month	± \$42		
23.4%	Granite Basic (Default Power)	10.9 ¢	± \$65 / month	± \$60		
23.4%	Eversource	12.582 ¢	± \$75 / month	N/A		

*Based on usage of 600 kWh per month

10.9 ¢ per kWh



CPCNH

Key Points

- If/when Your Community Power launches, most Utility default electric supply customers will be automatically enrolled in the same service for a lower price. Community Power will be the new default electricity supplier for your Town's customers.
- Participation in Community Power is voluntary. Customers can choose to opt-out and to stay with Eversource for electric supply, or shop for another market option.
- Your Utility will continue to deliver electricity using their poles and wires, provide billing services, and ensure reliability.
- Customers shopping with third-party suppliers will remain with their supplier unless they choose to opt-in to Community Power.
- Community Power will be self-funded by rates paid by participating customers.
 No taxes will be used to cover program expenses.

Joint Powers Agreement & Liability Protections

- → JPA is a contract among municipal and county members establishing the Agency
 - CPCNH's financial liabilities & obligations are "firewalled" from municipal general funds
- Includes Articles of Agreement and By-Laws (purpose & structure; voting rights; Director & Officer elections; provisions of cost sharing; oversight committees; financial & operational risk management compliance audits; limitations of liability; insurance; ...)
- Adopting JPA & joining CPCNH provides access to expertise and resources **at no cost**
 - JPA Article XII, Limitation on Liability of Members
 - No "hard" commitment until Cost Sharing Agreement + Energy Risk Management, Rates & Reserves policies are <u>subsequently</u> approved by governing body (which authorizes CPCNH to procure supply)
- Process: vote of governing body approves the JPA for execution & designates Member Representatives □ CPCNH Board votes to admit new Member

JPA available for download at www.cpcnh.org/about under "Key Documents"

Reporting: Cost, Revenue, Reserves, Benefits

	CPCNH Member Monthly Report* (DRAFT)																	
Inception to Date, September 2023																		
Community Power Aggregation	Launch Date (M/YY)	Total Revenue (\$000)	Total Costs (\$000)	Joint Reserves (\$000)	Discr. Reserves (\$000)	Customer Savings (\$000)	Comm. Benefit (\$000)	Total Accounts #	Current Accounts #	Comm. Energy MWh	Opt In %	Opt Up %	Opt Down %	Opt Out %	Granite Basic %	Granite Plus %	Clean 50 %	Clean 100 %
Canterbury	5/23	\$256	\$213	\$44	\$0	\$73	\$117	939	852	1,794	3.1%	1.3%	0.0%	2.2%	96.3%	0.1%	0.8%	0.6%
Enfield	4/23	\$653	\$561	\$92	\$0	\$181	\$273	2,482	2,192	4,727	0.8%	2.0%	0.0%	0.4%	97.5%	0.2%	0.9%	1.0%
Exeter	4/23	\$2,753	\$2,211	\$541	\$0	\$1,144	\$1,685	7,469	6,728	18,768	0.8%	1.3%	0.0%	0.6%	98.0%	0.2%	0.5%	0.8%
Hanover	4/23	\$1,124	\$994	\$130	\$0	\$276	\$406	3,139	2,571	8,148	1.1%	4.9%	2.1%	0.6%	2.5%	91.7%	1.9%	3.3%
Harrisville	4/23	\$141	\$115	\$25	\$0	\$27	\$52	723	668	955	2.9%	4.1%	0.0%	2.0%	93.0%	0.4%	1.5%	3.1%
Lebanon	4/23	\$2,933	\$2,749	\$184	\$0	\$925	\$1,109	8,827	6,825	23,303	4.1%	3.5%	0.0%	0.3%	95.9%	0.2%	0.8%	2.8%
Nashua	4/23	\$14,043	\$11,304	\$2,739	\$0	\$2,927	\$5,666	37,145	32,233	96,209	0.6%	0.5%	0.0%	0.4%	99.1%	0.1%	0.1%	0.3%
Peterborough	4/23	\$982	\$801	\$181	\$0	\$170	\$351	3,228	3,014	6,557	1.3%	1.5%	2.5%	1.2%	3.0%	93.9%	0.9%	1.1%
Plainfield	4/23	\$292	\$247	\$46	\$0	\$64	\$110	485	732	2,030	1.9%	1.6%	1.4%	0.8%	2.0%	95.3%	0.4%	1.4%
Portsmouth	5/23	\$3,894	\$3,266	\$629	\$0	\$692	\$1,320	12,727	11,051	27,673	1.0%	0.8%	0.0%	0.6%	98.3%	0.1%	0.3%	0.7%
Rye	4/23	\$1,088	\$881	\$207	\$0	\$214	\$421	2,900	2,610	7,488	2.2%	0.7%	0.0%	0.5%	98.7%	0.0%	0.5%	0.3%
Walpole	4/23	\$673	\$565	\$108	\$0	\$176	\$284	1,809	1,641	4,807	1.9%	0.9%	0.0%	0.5%	98.4%	0.1%	0.5%	0.5%
CPCNH		\$28,832	\$23,907	\$4,926	\$0	\$6,869	\$11,794	81,873	71,117	202,458	1.3%	1.2%	0.2%	0.5%	90.3%	7.9%	0.4%	0.9%

Public Power for New Hampshire



Competitive Rates & Expanded Choices

- Lower supply rates than utility default supply & administrative/regulatory burden
- Customers can choose from a menu of options



Working with municipalities, utilities, state agencies, and others to coordinate regional energy plans and projects focused on enhancing resiliency



Fiscal Stability and Financial Reserves

- We deposit a portion of revenues into locally controlled reserve funds
- Managing risk, financing clean energy projects/programs to shift off volatile fossil fuel



Customer Focus and Public Advocacy

- Expanding innovative options for distributed energy and efficiency programs through public advocacy
- ✓ Legislative/Regulatory leadership is required.



Questions & Discussion

www.CPCNH.org CommunityPowerNH.gov